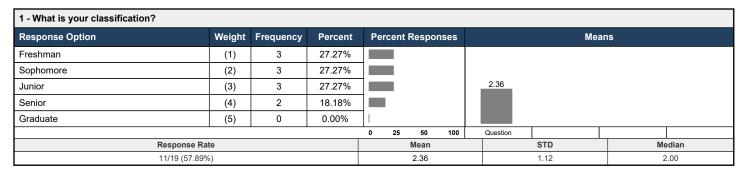
Course: POSC3003(11131.202410): 2024 Spring INTRODUCTION TO POLITICAL ANALYSIS (POSC-3003-002)

Instructor: Andrea Junqueira Machado *



2 - I am very interested in this subject matter.										
Response Option	Weight	Frequency	Percent	Percent Responses	Mea	ns				
Little	(1)	0	0.00%	I	2.27					
Somewhat	(2)	8	72.73%		_					
Very	(3)	3	27.27%							
				0 25 50 100	Question					
Response Rate				Mean	STD	Median				
11/19 (57.89%)				2.27	0.47	2.00				

3 - The instructor is proficient in English											
Response Option	Weight	Frequency	Percent	Per	rcent l	Respoi	nses		Mea	ans	
Strongly Agree	(4)	7	63.64%					3.64			
Agree	(3)	4	36.36%								
Disagree	(2)	0	0.00%	1							
Strongly Disagree	(1)	0	0.00%	1							
Not Applicable	(0)	0	0.00%	1							
				0	25	50	100	Question			
Response Ra	te					Mean			STD	Me	edian
11/19 (57.89%	6)					3.64			0.50	4	1.00

4 - The instructor is knowledgeable in this field												
Response Option	Weight	Frequency	Percent	Pe	rcent	Respo	nses			Mea	ans	
Strongly Agree	(4)	11	100.00%					4	4.00			
Agree	(3)	0	0.00%	1								
Disagree	(2)	0	0.00%	1								
Strongly Disagree	(1)	0	0.00%	1								
Not Applicable	(0)	0	0.00%	1								
				0	25	50	100	Qı	uestion			
Response Ra	te					Mean				STD	Me	edian
11/19 (57.89%	ъ́)					4.00				0.00	4	1.00

5 - The instructor was available outside of class for students needs										
Response Option	Weight	Frequency	Percent	Percent	Respon	ises		Mea	ans	
Strongly Agree	(4)	6	54.55%				3.55			
Agree	(3)	5	45.45%							
Disagree	(2)	0	0.00%]						
Strongly Disagree	(1)	0	0.00%]						
Not Applicable	(0)	0	0.00%]						
	•			0 25	50	100	Question			
Response Rate					Mean		STD		Median	
11/19 (57.89%)				3.55 0.52					4	1.00

Course: POSC3003(11131.202410): 2024 Spring INTRODUCTION TO POLITICAL ANALYSIS (POSC-3003-002)

Instructor: Andrea Junqueira Machado *

6 - The instructor effectively presented the content of the course in an interesting and understandable manner											
Response Option	Weight	Frequency	Percent	Pe	rcent l	Respor	nses		Mea	ans	
Strongly Agree	(4)	7	63.64%					3.64			
Agree	(3)	4	36.36%								
Disagree	(2)	0	0.00%	۱							
Strongly Disagree	(1)	0	0.00%	۱							
Not Applicable	(0)	0	0.00%	1							
				0	25	50	100	Question			
Response Rate						Mean			STD	Me	edian
11/19 (57.89%)						3.64			0.50	4	1.00

7 - The instructor explained assignments clearly											
Response Option	Weight	Frequency	Percent	Pe	rcent l	Respoi	nses		Mea	ins	
Strongly Agree	(4)	8	72.73%					3.73			
Agree	(3)	3	27.27%								
Disagree	(2)	0	0.00%	1							
Strongly Disagree	(1)	0	0.00%	1							
Not Applicable	(0)	0	0.00%	1							
				0	25	50	100	Question			
Response Ra	te					Mean			STD	Me	edian
11/19 (57.89%	6)					3.73			0.47	4	.00

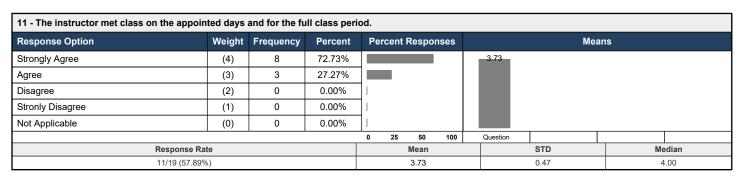
8 - The instructor returned assignments in a timely manner										
Response Option	Weight	Frequency	Percent	Percent Responses	Mea	ns				
Strongly Agree	(4)	4	36.36%		3.36_					
Agree	(3)	7	63.64%							
Disagree	(2)	0	0.00%	1						
Strongly Disagree	(1)	0	0.00%	1						
Not Applicable	(0)	0	0.00%	1						
				0 25 50 100	Question					
Response Ra	te			Mean	STD	Median				
11/19 (57.89%	6)			3.36	0.50	3.00				

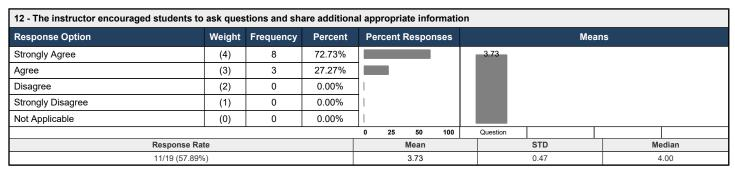
- The instructor provides appropriate feedback on assignments										
Response Option	Weight	Frequency	Percent	Perce	nt Respo	nses		Mea	ıns	
Strongly Agree	(4)	8	72.73%				3.73			
Agree	(3)	3	27.27%							
Disagree	(2)	0	0.00%	1						
Strongly Disagree	(1)	0	0.00%	1						
Not Applicable	(0)	0	0.00%	1						
	•			0 2	25 50	100	Question			
	Response Rate				Mean			STD	Me	edian
11/19 (57.89%)					3.73			0.47	4	1.00

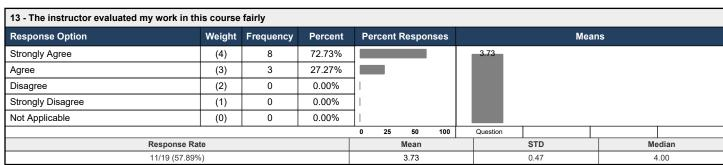
Course: POSC3003(11131.202410): 2024 Spring INTRODUCTION TO POLITICAL ANALYSIS (POSC-3003-002)

Instructor: Andrea Junqueira Machado *

10 - The instructor was well prepared and organized for each class										
Response Option	Weight	Frequency	Percent	Percent Responses	Mea	ns				
Strongly Agree	(4)	9	81.82%		3.82					
Agree	(3)	2	18.18%							
Disagree	(2)	0	0.00%							
Strongly Disagree	(1)	0	0.00%	1						
Not Applicable	(0)	0	0.00%	1						
				0 25 50 100	Question					
Response Ra	te			Mean	STD	Median				
11/19 (57.89%	6)			3.82	0.40	4.00				

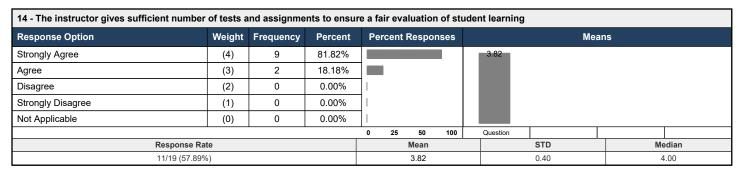


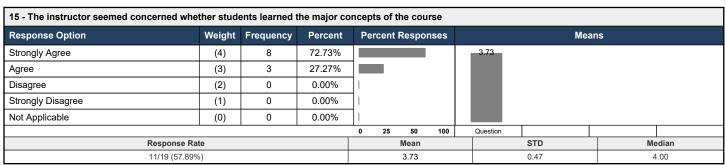




Course: POSC3003(11131.202410): 2024 Spring INTRODUCTION TO POLITICAL ANALYSIS (POSC-3003-002)

Instructor: Andrea Junqueira Machado *



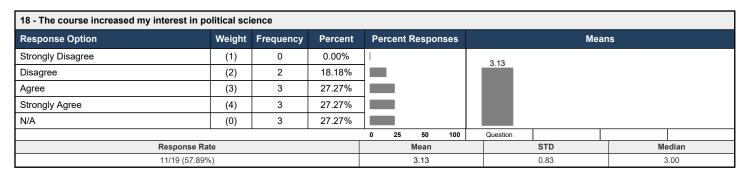


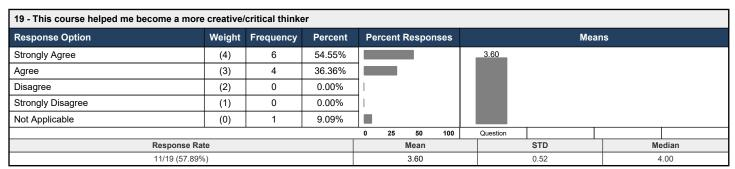
16 - The instructor responded respectfully and courteously to all students										
Response Option	Weight	Frequency	Percent	Percent Responses	Mea	ns				
Strongly Agree	(4)	9	81.82%		3.82					
Agree	(3)	2	18.18%							
Disagree	(2)	0	0.00%							
Strongly Disagree	(1)	0	0.00%							
Not Applicable	(0)	0	0.00%	1						
				0 25 50 100	Question					
Response Ra	te			Mean	STD	Median				
11/19 (57.89%	(b)			3.82	0.40	4.00				

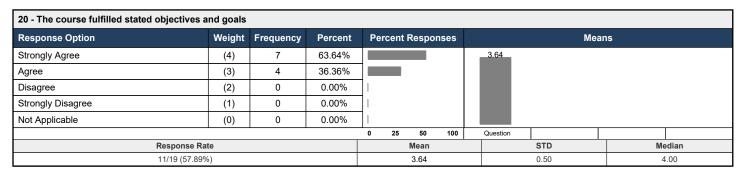
17 - The instructor motivated students to do their best work												
Response Option	Weight	Frequency	Percent	Pe	rcent	Respo	nses			Me	ans	
Strongly Agree	(4)	8	72.73%					_3	1.73			
Agree	(3)	3	27.27%									
Disagree	(2)	0	0.00%	1								
Strongly Disagree	(1)	0	0.00%	1								
Not Applicable	(0)	0	0.00%	1								
				0	25	50	100	Qu	uestion			
Response Ra	te					Mean				STD	Me	edian
11/19 (57.89%	(o)					3.73				0.47	4	1.00

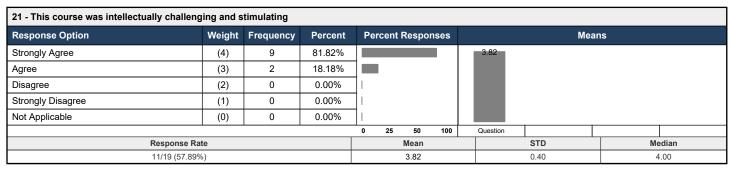
Course: POSC3003(11131.202410): 2024 Spring INTRODUCTION TO POLITICAL ANALYSIS (POSC-3003-002)

Instructor: Andrea Junqueira Machado *









Course: POSC3003(11131.202410): 2024 Spring INTRODUCTION TO POLITICAL ANALYSIS (POSC-3003-002)

Instructor: Andrea Junqueira Machado *

Response Rate: 11/19 (57.89 %)

22 - This course expanded my understanding of the subject matter										
Response Option	Weight	Frequency	Percent	Percent Responses			Mea	ns		
Strongly Agree	(4)	7	63.64%			3.70				
Agree	(3)	3	27.27%							
Disagree	(2)	0	0.00%	1						
Strongly Disagree	(1)	0	0.00%	1						
Not Applicable	(0)	1	9.09%							
				0 25 50 10)	Question				
Response Ra	te			Mean			STD	Median		
11/19 (57.89%	6)			3.70			0.48	4.00		

23 - The text required for this course supplemented my learning												
Response Option	Weight	Frequency	Percent	Percent Responses			Means					
Strongly Agree	(4)	4	36.36%					_ 3.	.40			
Agree	(3)	6	54.55%									
Disagree	(2)	0	0.00%	ı								
Strongly Disagree	(1)	0	0.00%	1								
Not Applicable	(0)	1	9.09%									
				0	25	50	100	Que	estion			
Response Rate				Mean					STD	Me	Median	
11/19 (57.89%)				3.40					0.52	3.00		

24 - Overall this was a great course													
Response Option	Weight	Frequency	Percent	Per	cent F	Respo	nses		Means				
Strongly Agree	(4)	4	36.36%						3.36				
Agree	(3)	7	63.64%										
Disagree	(2)	0	0.00%	1									
Strongly Disagree	(1)	0	0.00%	1									
Not Applicable	(0)	0	0.00%	1									
				0	25	50	100	0	Question				
Response Rate				Mean						STD	M	Median	
11/19 (57.89%)			3.36						0.50	3.00			

25 - Please comment on the text and/or materials.

Response Rate 4/19 (21.05%)

- Assigned textbook provided an introduction to the course in an entertaining and understandable way.
- I didn't use the text much personally.
- n/a
- The textbook had no pros or cons

26 - What were the instructor's greatest strengths?

Response Rate 4/19 (21.05%

- Her knowledge on the course, always being available for any questions regarding the course, willing to reiterate previously discussed concepts to allow for the student to gain a full understanding of the subject, and considering her workload, she has been the most attentive professor I think I have had her. The most outstanding faculty member I have had the opportunity to have a class with.
- Explained things very well and very thoroughly; made it interesting and understandable despite my lack of pre-existing interest in the mathematic side of political science.
- Explaining what we might be confused on.
- Her knowledge on the subject

Course: POSC3003(11131.202410): 2024 Spring INTRODUCTION TO POLITICAL ANALYSIS (POSC-3003-002)

Instructor: Andrea Junqueira Machado *

Response Rate: 11/19 (57.89 %)

27 - How do you feel the instructor could have improved the class?

Response Rate 4/19 (21.05%)

- N/a. There is nothing I can think of that she could have done to improve because she already did a great job. The only thing I wish was that the class could be extended or split between semester to allow for a full understanding of the course material.
- I think that learning to use R is a bit unnecessary, as it is a relatively niche coding language and I think other programs could have been used if any at all.
- n/a
- im not sure

28 - Please use the space below to issue additional personal comments about the instructor/course that you found beneficial, helpful or would like see changed if you had to take this instructor/course again.

Response Rate 3/19 (15.79%)

- · Amazing researcher and professor, inspiring for all students.
- Dr. Junqueira is a great professor!
- n/a

Mean of Means Calculations	Mean		
POSC Fall 1 2016	3.66		