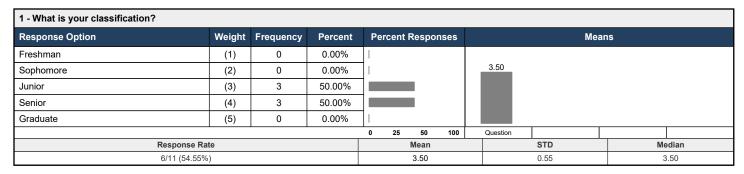
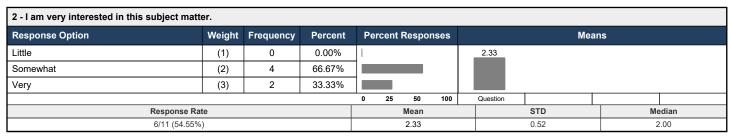
Course: POSC4003(14225.202410): 2024 Spring SP LATIN AMERICAN POLITICS (POSC-4003-003)

Instructor: Andrea Junqueira Machado *





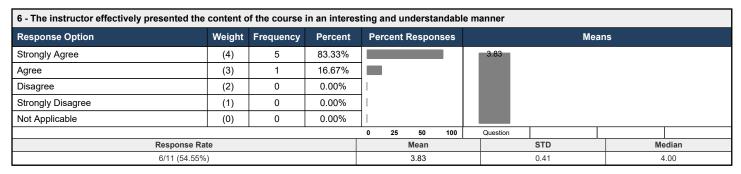
3 - The instructor is proficient in	English									
Response Option	Weight	Frequency	Percent	Percent	Respon	ises		Mea	ns	
Strongly Agree	(4)	4	66.67%				3.67			
Agree	(3)	2	33.33%							
Disagree	(2)	0	0.00%]						
Strongly Disagree	(1)	0	0.00%]						
Not Applicable	(0)	0	0.00%]						
	•			0 25	50	100	Question			
Response Rate					Mean			STD	Me	dian
	6/11 (54.55%)				3.67			0.52	4	.00

4 - The instructor is knowledgeable in this field												
Response Option	Weight	Frequency	Percent	Per	rcent	Respo	nses			Mea	ns	
Strongly Agree	(4)	5	83.33%						3.83			
Agree	(3)	1	16.67%									
Disagree	(2)	0	0.00%	ı								
Strongly Disagree	(1)	0	0.00%	1								
Not Applicable	(0)	0	0.00%	1								
		•	•	0	25	50	100		Question			
Response Rate						Mean				STD	Me	edian
6/11 (54.55%)						3.83				0.41	4	.00

5 - The instructor was available outside of class for students needs											
Response Option	Weight	Veight Frequency Percent Percent Responses Means									
Strongly Agree	(4)	5	83.33%		3.83						
Agree	(3)	1	16.67%								
Disagree	(2)	0	0.00%	1							
Strongly Disagree	(1)	0	0.00%								
Not Applicable	(0)	0	0.00%								
	•			0 25 50 100	Question						
R		Mean	STD		Median						
(6/11 (54.55%)			3.83		0.41	4.00				

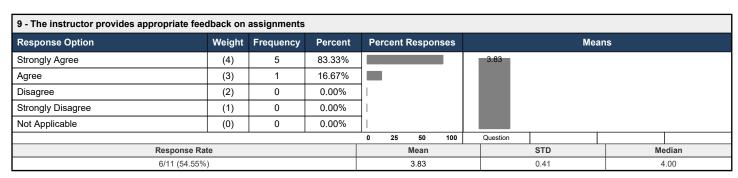
Course: POSC4003(14225.202410): 2024 Spring SP LATIN AMERICAN POLITICS (POSC-4003-003)

Instructor: Andrea Junqueira Machado *



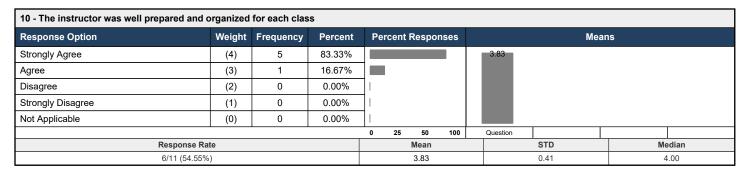
7 - The instructor explained assignments clearly											
Response Option	Weight	Frequency	Percent	Percent Responses		Means					
Strongly Agree	(4)	4	66.67%		3.50						
Agree	(3)	1	16.67%		_						
Disagree	(2)	1	16.67%		_						
Strongly Disagree	(1)	0	0.00%	1	_						
Not Applicable	(0)	0	0.00%	1							
				0 25 50 100	Question						
Response			Mean	STD	Median						
6/11 (54.5	5%)			3.50	0.84	4.00					

8 - The instructor returned assignments in	8 - The instructor returned assignments in a timely manner										
Response Option	Weight	Frequency	Percent	Percent Responses	Means						
Strongly Agree	(4)	2	33.33%		3.33						
Agree	(3)	4	66.67%								
Disagree	(2)	0	0.00%]							
Strongly Disagree	(1)	0	0.00%]							
Not Applicable	(0)	0	0.00%]							
				0 25 50 100	Question						
Response Ra		Mean	STD	Median							
6/11 (54.55%)			3.33	0.52	3.00					



Course: POSC4003(14225.202410): 2024 Spring SP LATIN AMERICAN POLITICS (POSC-4003-003)

Instructor: Andrea Junqueira Machado *



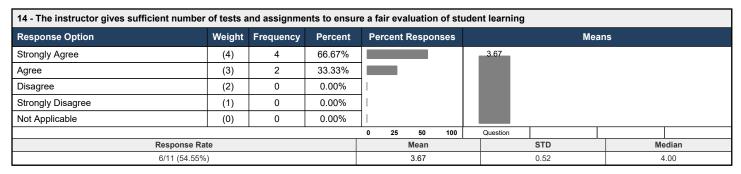
11 - The instructor met class on the appointed days and for the full class period.											
Response Option	Weight	Frequency	Percent	Percent Responses	Means						
Strongly Agree	(4)	5	83.33%		-3.	83					
Agree	(3)	1	16.67%								
Disagree	(2)	0	0.00%	1							
Stronly Disagree	(1)	0	0.00%	1							
Not Applicable	(0)	0	0.00%	1							
				0 25 50 100	Qu	estion					
		Mean		STD	Median						
	6/11 (54.55%)			3.83		0.41	4.00				

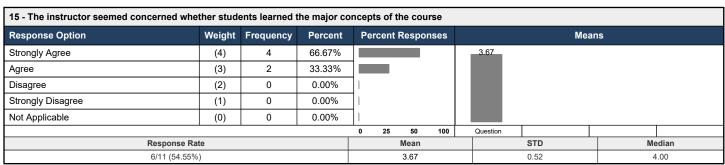
12 - The instructor encouraged students to	ask ques	tions and sh	are addition	al appropriate information	on			
Response Option	Weight	Frequency	Percent	Percent Responses	Means			
Strongly Agree	(4)	5	83.33%		3.83			
Agree	(3)	1	16.67%					
Disagree	(2)	0	0.00%	I				
Strongly Disagree	(1)	0	0.00%	I				
Not Applicable	(0)	0	0.00%	I				
				0 25 50 100	Question			
Response Ra			Mean	STD	Median			
6/11 (54.55%)			3.83	0.41	4.00		

13 - The instructor evaluated my work in this course fairly											
Response Option	Weight	Weight Frequency Percent Percent Responses Means									
Strongly Agree	(4)	5	83.33%		3.83						
Agree	(3)	1	16.67%								
Disagree	(2)	0	0.00%]							
Strongly Disagree	(1)	0	0.00%]							
Not Applicable	(0)	0	0.00%	1							
	<u>.</u>			0 25 50 100	Question						
Re		Mean		STD	Median						
6		3.83		0.41	4.00						

Course: POSC4003(14225.202410): 2024 Spring SP LATIN AMERICAN POLITICS (POSC-4003-003)

Instructor: Andrea Junqueira Machado *



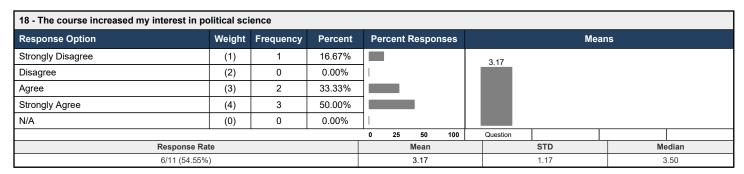


16 - The instructor responded respectfully and courteously to all students										
Response Option	Weight	Frequency	Percent	Percent Responses	Means					
Strongly Agree	(4)	4	66.67%		3.67					
Agree	(3)	2	33.33%							
Disagree	(2)	0	0.00%							
Strongly Disagree	(1)	0	0.00%							
Not Applicable	(0)	0	0.00%	1						
				0 25 50 100	Question					
Response R	Response Rate Mean STD Median					Median				
6/11 (54.559	6)			3.67	0.52	4.00				

17 - The instructor motivated students to do their best work											
Response Option	Weight	Frequency	Percent	Percent Responses			Mea	ıns			
Strongly Agree	(4)	5	83.33%			3.83					
Agree	(3)	1	16.67%								
Disagree	(2)	0	0.00%	1							
Strongly Disagree	(1)	0	0.00%	1							
Not Applicable	(0)	0	0.00%	1							
				0 25 50 100	0	Question					
Response		Mean			STD	Me	edian				
6/11 (54.55%)				3.83			0.41	4	1.00		

Course: POSC4003(14225.202410): 2024 Spring SP LATIN AMERICAN POLITICS (POSC-4003-003)

Instructor: Andrea Junqueira Machado *



19 - This course helped me become a more creative/critical thinker											
Response Option	Weight	Frequency	Percent	Percent Responses			Mea	ans			
Strongly Agree	(4)	4	66.67%			3.67					
Agree	(3)	2	33.33%								
Disagree	(2)	0	0.00%	1							
Strongly Disagree	(1)	0	0.00%	1							
Not Applicable	(0)	0	0.00%	1							
				0 25 50 100		Question					
Response Ra		Mean			STD	Me	edian				
6/11 (54.55%		3.67			0.52	4	1.00				

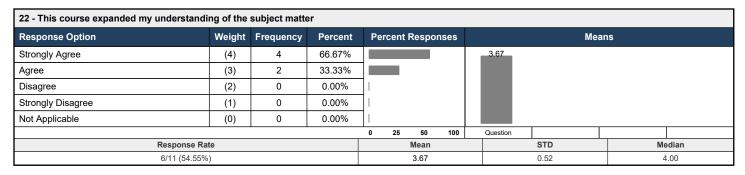
20 - The course fulfilled stated objectives a	20 - The course fulfilled stated objectives and goals										
Response Option	Weight	Frequency	Percent	Percent Responses	Means						
Strongly Agree	(4)	4	66.67%		3.67						
Agree	(3)	2	33.33%								
Disagree	(2)	0	0.00%								
Strongly Disagree	(1)	0	0.00%	1							
Not Applicable	(0)	0	0.00%	1							
				0 25 50 100	Question						
Response Ra	te			Mean	STD	Median					
6/11 (54.55%)			3.67	0.52	4.00					

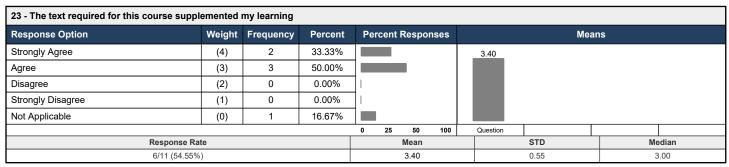
21 - This course was intellectually challenging and stimulating										
Response Option	Weight	Frequency	Percent	Percent R	Respons	ses	Means			
Strongly Agree	(4)	4	66.67%				3.67			
Agree	(3)	2	33.33%							
Disagree	(2)	0	0.00%]						
Strongly Disagree	(1)	0	0.00%	1						
Not Applicable	(0)	0	0.00%	1						
				0 25	50	100	Question			
Response Rate			Mean			STD	Me	edian		
6/11 (54.55%)			3.67				0.52	4	4.00	

Course: POSC4003(14225.202410): 2024 Spring SP LATIN AMERICAN POLITICS (POSC-4003-003)

Instructor: Andrea Junqueira Machado *

Response Rate: 6/11 (54.55 %)





24 - Overall this was a great course								
Response Option	Weight	Frequency	Percent	Percent Responses	Means			
Strongly Agree	(4)	4	66.67%		3.67			
Agree	(3)	2	33.33%					
Disagree	(2)	0	0.00%					
Strongly Disagree	(1)	0	0.00%	1				
Not Applicable	(0)	0	0.00%	1				
				0 25 50 100	Question			
Response Rate			Mean	STD	Median			
6/11 (54.55%)			3.67	0.52	4.00			

25 - Please comment on the text and/or materials.				
Response Rate	2/11 (18.18%)			
• N/A				
• N/a				

26 - What were the instructor's greatest strengths?					
Response Rate 2/11 (18.18%)					
Her intimate knowledge with the subjects and politics discussed in a given class.					
• Personal experience with the course material, knowledge involving all aspects of research papers, willingness to explain any sort of confusion over the course or material					

27 - How do you feel the instructor could have improved the class?					
Response Rate	2/11 (18.18%)				

• N/A

• Maybe add another seminar for students to do. So there would be 2 seminars, 3 discussant papers, and 3 active audience assignments throughout the semester. I would've liked to make the improvements that were given in my first presentation in my second one.

Course: POSC4003(14225.202410): 2024 Spring SP LATIN AMERICAN POLITICS (POSC-4003-003)

Instructor: Andrea Junqueira Machado *

Response Rate: 6/11 (54.55 %)

28 - Please use the space below to issue additional personal comments about the instructor/course that you found beneficial, helpful or would like see changed if you had to take this instructor/course again.

Response Rate 2/11 (18.18%)

- N/a Would like to see more research that the instructor has done or participated in.
- This course was a great introduction to the methodology and world of comparative politics for me. It was very enjoyable, and I look forward to taking similar classes in the future.

Mean of Means Calculations	Mean		
POSC Fall 1 2016	3.68		